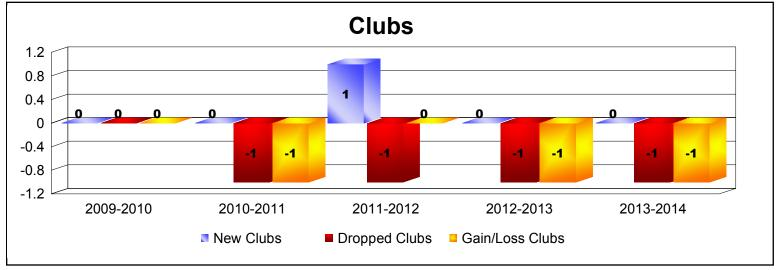
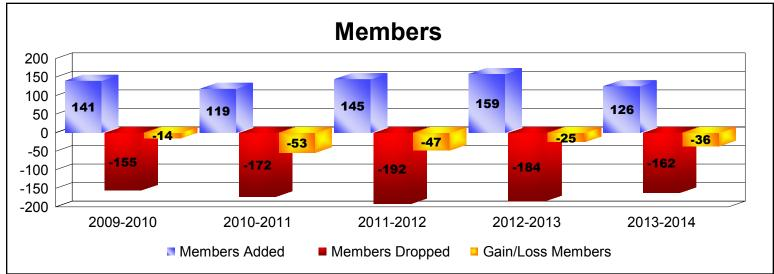
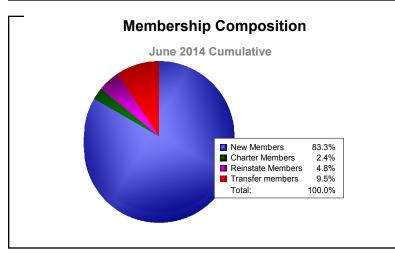
District A 12

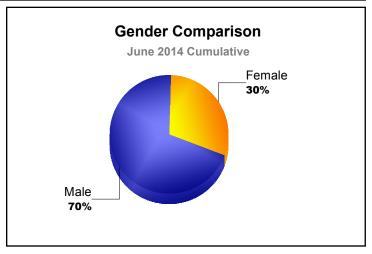
As of June 2014 Cumulative

Year	New Clubs	Dropped Clubs	Gain/ Loss Clubs	New Members	Charter Members	Reinstate Members	Transfer Members	Total Member Added	Total Members Dropped	Gain/ Loss Members
2009-2010	0	0	0	120	0	7	14	141	-155	-14
2010-2011	0	-1	-1	100	0	13	6	119	-172	-53
2011-2012	1	-1	0	91	21	16	17	145	-192	-47
2012-2013	0	-1	-1	125	4	12	18	159	-184	-25
2013-2014	0	-1	-1	105	3	6	12	126	-162	-36
Average	0	-1	-1	108	6	11	13	138	-173	-35









MBR0065 Page 1 of 1 9/2/2014 12:32:31PM